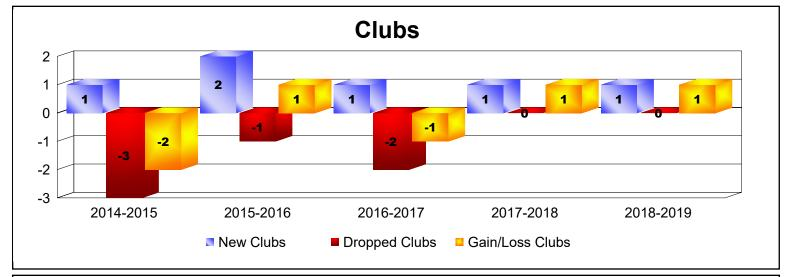
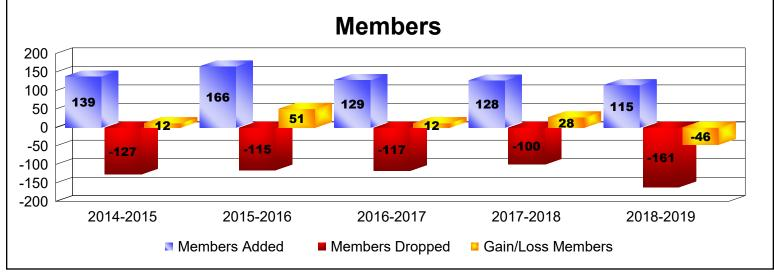
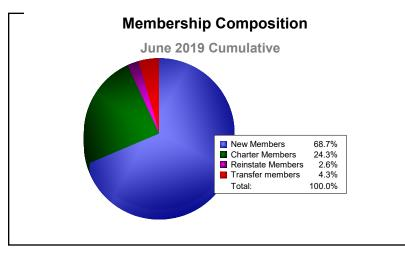
District 118 E

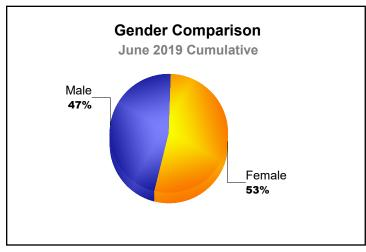
As of June 2019 Cumulative

Year	New Clubs	Dropped Clubs	Gain/ Loss Clubs	New Members	Charter Members	Reinstate Members	Transfer Members	Total Member Added	Total Members Dropped	Gain/ Loss Members
2014-2015	1	-3	-2	96	29	5	9	139	-127	12
2015-2016	2	-1	1	99	56	8	3	166	-115	51
2016-2017	1	-2	-1	91	31	0	7	129	-117	12
2017-2018	1	0	1	92	31	0	5	128	-100	28
2018-2019	1	0	1	79	28	3	5	115	-161	-46
Average	1	-1	0	91	35	3	6	135	-124	11









MBR0065 Page 1 of 1 10/23/2019 1:29:27PM